#### APEDA/Dir/RMP-GRAPES/ September 19, 2005

To

- 1. All Grape Exporters/Farmers
- 2. All Grape Growers' Federations
- 3. Maharashtra Raiya Draksha Bagaitdar Sangh, Pune
- 4. Fruit & Vegetable Association, Mumbai
- 5. All nominated laboratories
- 6. Director, National Research Centre for Grapes, Pune
- 7. All concerned Agriculture/Horticulture Officers A P, Karnataka & Maharashtra
- 8. All PSC issuing Authorities A P, Karnataka & Maharashtra
- 9. Commissioner, Horticulture, Govt. of Andhra Pradesh
- 10. Secretary, Agriculture, Govt. of Karnataka
- 11. Commissioner, Agriculture, Govt. of Maharashtra
- 12. Director, Agriculture Andhra Pradesh, Karnataka & Maharashtra
- 13. Managing Director, M S A M B, Pune
- 14. Agriculture Marketing Adviser, DMI, New Delhi
- 15. All regional Agmark offices A P, Karnataka, Maharashtra
- 16. Apeda Regional offices Bangalore, Hyderabad & Mumbai
- 17. Existing recognized Packhouses

## Sub: "Regulation of export of fresh grapes to the European Union through control of pesticide residues" for the 2006 grape season.

Dear Sirs.

You might recall that the 2003 grape season saw a number of rapid alert notifications from the European Commission on account of pesticide residues in excess of the MRLs prescribed by them. This led to a complete modification of the residue monitoring document in the form of a regulation to control pesticide residues in grapes exported to the European Union. A number of other steps were also taken, such as, upgradation of laboratories, setting up of the National Referral Laboratory, training of farmers/exporters/analysts etc. Resultantly, during the 2004 and 2005 grape seasons, hardly any rapid alert notifications were received from the European Commission. This was possible essentially because of seriousness shown by all the exporters, farmers, laboratories and State Govt. officials and a lot of teamwork that was put in by all concerned, all of whom deserve to be complimented and congratulated for the excellent performance. However, while there were no EU complaints about residues, there were a number of quality complaints, which were received from importers.

With a view to further improve upon the residue monitoring regulation and to ensure that during the 2006 grape season, India is able to assure supply of MRL complaint good quality and properly graded grapes, meetings were held with officials of NRC, State Govt. and laboratories on 9<sup>th</sup> August, 2005 and also with all the stakeholders on 16<sup>th</sup> September, 2005 at Pune. As discussed in both these meetings and after giving due consideration to the views of all the exporters, importers, farmers, laboratories, State Govt. officials, NRC – Pune as well as the requirements specified by the European Commission, APEDA has revised the residue monitoring document and a copy of the same as it stands revised on 19<sup>th</sup> September, 2005 is enclosed herewith <u>for strict compliance</u>.

Contd.....2

Since, there are a number of changes under each section of the main write-up of the regulation as well as the annexures, it is recommended that you must go through the document carefully for compliance. There will be a change in the Annexure – 14 pertaining to 'Agmark' inspection based on the recommendations of a Committee being constituted by Agmark. The revised Annexure – 14 will be notified separately. With a view to explain the document further, it is proposed to organize awareness meetings with all concerned in the three states. It is also proposed to have separate meetings with concerned officials of the Govts. of Andhra Pradesh, Karnataka and Maharashtra to discuss the role of the agriculture/horticulture officers and the phyto-sanitary certificate issuing authorities.

The following decisions taken during the 2004 grape season would continue:

- 1. In respect of export of fresh grapes to non-EU countries, phyto sanitary certificates can be issued by all PSC authorities designated by Ministry of Agriculture, Govt. of India as well as the State Govts. However, in such cases, it would be necessary for the PSC issuing authorities to make an endorsement on the certificate and certificate of origin that the consignment for which the PSC has been issued will not be re-exported to the European Union. To enable the PSC issuing authorities to make the necessary endorsement on the PSC and certificate of origin, the exporters should submit a declaration as may be required by the PSC issuing authorities.
- 2. In case, an exporter or farmer wishes to send grape samples to a laboratory abroad for the purposes of additional testing, the PSC issuing authorities listed in Annexure 16 may issue the phyto sanitary certificate without the need for production of the documents listed in para 7.1 of the regulation, provided the quantity of the grape sample does not exceed 10 kg per plot per farm registration, and, further provided that the exporter/farmer submits a declaration stating the following:
  - a) The sample(s) is/are for the purposes of pesticide residue analysis,
  - b) The sample(s) is/are 'not for human consumption', and
  - c) The sample(s) is/are of no commercial value.

This relaxation for residue analysis abroad is made without prejudice to the procedure, stated in the said document, required to be followed for commercial consignments of grapes to the EU countries.

Yours faithfully,

S. Dave Director

Encl: as above

TRADE NOTICE NO: QMC/GEN/049/2005 DATED: SEPTEMBER 19, 2005

# REGULATION OF EXPORT OF FRESH GRAPES TO THE EUROPEAN UNION THROUGH CONTROL OF PESTICIDE RESIDUES



## Agricultural and Processed Food Products Export Development Authority

3<sup>rd</sup> Floor, NCUI Building, 3 Siri Institutional Area, August Kranti Marg, Hauz Khas, New Delhi 110 016.

Tel: 26534175, 26513219 Fax: 26519259 E-mail: qmc@apeda.com (website:

www.apeda.com)

TRADE NOTICE NO: QMC/GEN/049/2005

## REGULATION OF EXPORT OF FRESH GRAPES TO THE EUROPEAN UNION THROUGH CONTROL OF PESTICIDE RESIDUES

#### Background

Residue levels of pesticides, in food commodities, are becoming a major concern for food regulators all over the world. Since, the residue levels cannot be changed drastically, it is essential that adequate monitoring should be in place to eliminate possibility of presence of the residues in food commodities in excess of prescribed levels. Accordingly, Directorate of Plant Protection, Quarantine and Storage, Department of Agriculture and Co-operation, Ministry of Agriculture, vide Circular No. 91-4/95 PQD dated 29<sup>th</sup> February, 2000 (copy enclosed at **Annexure-1**), advised all Phyto Sanitary Certificate (PSC) issuing officers to check/verify pesticide residue certificates for grapes exported to the European Union before issuance of PSC to the exporters. In order to ensure implementation of these instructions, a procedure has been developed in this Regulation of export of fresh grapes through control of pesticide residues for export of fresh grapes from India.

1.	Objective	1.1	To establish a system for controlling residues of pesticides in exportable table grapes at the farm and plot level.
		1.2	To monitor pesticide residues in soil and water at grape farms or plots and pack houses.
		1.3	To establish a surveillance system for controlling residues of pesticides allowed/recommended by the National Research Centre for Grapes for cultivation of grapes as well as for traces of other pesticides, which might be found due to previous use on the land.
		1.4	To establish a system for corrective action in the event of detection of residue levels higher than those established through this RMP.
		1.5	To establish a system for corrective action in the event of issuance of an Internal Alert Information.
		1.6	To ensure that grapes exported from India to the European Union (Austria, Belgium, Cyprus, Czech Republic, Denmark, Estonia, Germany, Greece, Finland, France, Hungary, Ireland, Italy,

			Latvia, Lithuania, Luxembourg, Malta, Poland, Portugal, Slovakia, Slovenia, Spain, Sweden, The Netherlands, U.K.) do not test for pesticide residues in excess of the prescribed levels.
2.	Scope	2.1	All grape farms and plots, which intend to produce grapes for export to the European Union, APEDA recognized pack houses, APEDA recognised laboratories and personnel engaged therein as well as their pre-requisites will get covered under these procedures.
		2.2	It is also intended to introduce possibility of product recall in this document.
3.	Procedure for registration of farms producing grapes for exports	3.1	Each farmer, who intends to export directly or supply fresh grapes to an exporter, will apply afresh for registration of its farm and plot(s) to the concerned District Superintending Agri/Hort Officer, as per application form for registration of grape farms given in <b>Annexure-2</b> .
		3.2	After receiving the application from the farmer, the District Superintending Agriculture/Horticulture Officer shall physically verify the correctness of the information submitted by the farmer. Only then the same will be entered in the records maintained by the District Superintending Agri./Hort. Office for the purpose of the document and not on the basis of any other records. The concerned officer will be directly responsible for any incorrect/incomplete information entered in the records and in the registration certificate issued to the farmer. The particulars of farm and plot(s) will be recorded in the format of "Registration Record of Grape Farms" given in <b>Annexure-3</b> .
		3.3	The Annexure-3 must describe the lay- out with details of the adjoining farms/ plots. A drawing/sketch of the layout, giving detailed description or benchmark including directions for identification, also showing details of late registration

plots, where applicable, should be enclosed with this Annexure (see paras 3.9 and 4.2). The drawing/sketch <u>must</u> also be signed by the Agri/Hort Officer under his official seal.

3.4 A registration number will be given to each farm upto the plot level, which will under charge be the of Agriculture/Horticulture Officer whose head quarter is near the farm. The farm/plot would be allotted registration number by adopting only the following code format:

State	District	Taluka/ Mandal	Farm No.	Plot No.
AA	11	22	3333	00

- One plot will constitute a maximum area of 1 Ha. or part thereof. For marginal adjustments, the area may be extended to a maximum of 1.2 Ha. Further, in case, there is a difference of more than 15 days in the dates of pruning within a plot (even if its area is less than 1 Ha.), it will be treated as two plots and will have two separate registration numbers.
- 3.6 If there is only one plot in a farm, even then the registration number will be upto the plot level by mentioning '00' at the end, e.g., AA-11 22 3333 00.
- 3.7 Where there is more than one plot in a farm, each plot will have to be registered separately, e.g., AA-11 22 3333 01, 02, etc. Even if one or more plots of a farm are not intended to be utilised for exports, it/these will still have to be registered by following the same procedure.
- Amendments, if any, in the Registration Certificates, will be made only by the authorised Govt. officials after due verifications and under their signatures.
- 3.9 All the registered grape farmers shall renew their farm registration every year.

renew their farm registration every year. A farmer should apply for renewal in the month of September to the Registration Authority as per the format given in Annexure-2. No application for registration of grape farms/plot(s) will accepted after 31.11.2005. be However, if a farmer expects a good crop and intends to export his produce, he should register the plot before veraison **stage** (please see para 4.2). registration will be subject to satisfaction of the Agri/Hort Officer with regard to maintenance of spray records and their uniformity with Annexure-4. In such cases, registration will be done after pesticide residue analysis of grapes (at farmer's cost) from such areas of plots.

3.10

Registration Certificate, after complying with the procedure set out in paras 3.2 to 3.9, shall be issued to the applicant duly signed by an authorised State Government official indicating details of the farm/plot, name of farmer, village, taluka, mandal, district, Survey No/Gat. No., variety wise area, age of the farm and package of practices to be followed by the farmer for production of grapes.

3.11

The Registration Certificate would be accompanied by following instructions, which shall also be signed by the Agri/Hort Officer under his official seal:

- (a) To follow only the recommended farming practices.
- (b) That farmer shall not use pesticides other than those allowed for use on grapes and listed in Annexure 7.
- (c) Misbranded, un-recommended or banned pesticides or any other harmful chemicals shall not be used.
- (d) After drawl of samples for residue testing, spraying/application of any

pesticides shall not be carried out. (e) Not to allow sampling or exports of grapes from unregistered farms. (f) Amendments, if any, on the registration records the or Registration Certificates will be made only by the Registration Certificate issuing authority. Each farmer will maintain pesticide application record as per format titled, "Field Pesticide Application Record" given in **Annexure-4.** The farmer and Agriculture/Horticulture officer must sign and write their complete official address. This is mandatory. of shall be the responsibility officers to

It. Agriculture/Horticulture ensure that information required in Annexure-3 & Annexure-4 is uniformly and completely maintained.

All farmers shall maintain a record of package of practices followed by them in a prescribed register to be provided by the respective State Horticulture/ Agriculture Departments. This may include information on the cultural practices, application of fertilizer, dosage and date of application of insecticides, fungicides, weedicides & plant growth regulators and other chemicals.

Each farmer, at the time of harvest, shall give a declaration to the exporter in **Annexure-5** stating that pesticides, insecticides, fungicides, weedicides, etc. have not been sprayed/applied after drawl of the samples for laboratory

analysis. The declaration shall also state that there is no plot under the farm that is not registered by the Agri./Hort. Office. This declaration will be handed over to the exporter at the time of harvesting of the produce.

3.12

3.13

3.14

3.15

4. Procedures for District Superintendent Agriculture/ Horticulture Officers

4.1

- Each Agriculture/Horticulture Officer will visit the farm/plot(s) at least three times to inspect the farm/plot prior to harvesting of the grapes. The first inspection should be carried out at the time of farm/plot registration and the each of the remaining two inspections at an interval of 60 - 90 days, respectively. Each Agri/Hort Officer will prepare the report as per format of inspection report of grape production farm/plot given in Annexure-6 (A) to 6 (C) and give a copy to farmer after obtaining his signature on it. A copy of Annexure-6 (C) duly completed and signed by all concerned will be given to representative of the lab. at the time of sampling.
- 4.2 In case of late registration of the plot(s) before verasion (please see para 3.9), the Agri/Hort Officer, during first inspection, will have to clearly demarcate such areas of the plots giving block-the-area directions and/or locations (such as near the road, well etc). This will also be indicated on Annexure-6 (A) and the Annexure-3 (and its enclosures) [please see para 3.3].
- 4.3 The Agri./Hort. Officer shall also verify the registration records of the entire farm and also physically check whether the same is correct **and** complete in all respects.
- 4.4 The farmer and the Agri./Hort. Officer must sign and write their complete official address on each form (Annexure 6-A to 6-C). This is mandatory.
- 4.5 The Govts. of Maharashtra, Karnataka and A P shall maintain plot registration data in the specified format (please see para 3.4) in the web-based data-base on the Apeda website (<a href="www.apeda.com">www.apeda.com</a>) and also issue plot-wise tokens to farmers, who shall present them to the lab. representatives at the time of sampling

(see para 5.3). 4.6 Agri/Hort Officer shall recommend drawl of samples by the laboratories in Column 15 of Form 6(C) if the farmer has not followed the officer's advice/recommendation given in Form 6(B) or is, otherwise, satisfied that there is likelihood of the presence of excess pesticide residues. Reasons for not recommending drawl of samples will have to be clearly stated in column 16. 4.7 In case, the farmer/operator is not satisfied with the observations of the Agriculture/Horticulture Officer Columns 15 and 16 in Form - 6(C), he may, if he so desires, prefer an appeal to the higher authorities in the concerned department of the State Govt. 4.8 Each concerned Agri./Hort. Officer will examine the certificate of residue analysis and suggest control/corrective measures in terms of do's and don'ts for grape cultivation along with information on defects commonly found in grapes and their remedies. 4.9 At the end of the grape season, the Agriculture/Horticulture Officers will have the responsibility to examine the consolidated test reports submitted by the NRL to the State Government and also the yellow copies sent by the laboratories to them. They will also suggest corrective action to the farmers (please see para 8.7). 4.10 Agriculture/Horticulture Officers organize meetings with farmers and exporters regularly to provide guidance on the quality production of grapes. 4.11 Agriculture/Horticulture Officers shall

allow

use

carry out awareness programmes to

recommended pesticides for grapes as

only

registered/

of

			given in Annevus 7
			given in <b>Annexure-7</b> .
		4.12	The Agri./Hort. Officers will also provide information on active ingredients of pesticide products available in the market based on products tested by the concerned Govt. institutions.
		4.13	Agriculture/Horticulture Officers will ensure that only those chemicals/pesticides are allowed to be used by the farmers, which have complete information on labels including generic name, spray schedule, dosage, name of pest/disease affected, waiting period and also have an accompanying leaflet in the local language and in English.
		4.14	In the event of alert information issued by the NRL in respect of a grape farm (please see para 8.12), the State Government will suspend export of grapes from that farm/plot until the alert notice is revoked by the NRL based on re-testing (please see para 8.13).
5.	Procedure for sampling from grape farms/ plots	5.1	Farmers/exporters should provide a schedule to the laboratories well in advance for drawl of samples to enable them to plan their sampling arrangements.
		5.2	Samples of grapes, soil and water for laboratory testing of each grape farm/plot intended for exports shall be drawn for testing by the nominated laboratories and National Referral Laboratory (NRL) listed in <b>Annexure-8</b> of this regulation.
		5.3	Samples for laboratory testing shall be drawn by a representative of the laboratory authorized for this purpose. At the time of sampling, he will also obtain from the farmer, the token pertaining to the plot (see para 4.5). If the token is not provided by the farmer, the sample may be treated as a case of re-sample. The laboratory shall maintain a proper record in this regard.

- 5.4 Laboratories are advised to enter details of samples drawn from the registered plots in the web-based data-base placed on Apeda website immediately after drawl of samples (see para 10.1).
- The samples of grapes, soil and water shall be drawn in the presence of farmer and exporter as per the procedure given in **Annexure-9**.
- Each sample will be drawn from the 5.6 concerned farm/plot, packed separately in two corrugated cartons [one will be the lab. sample and the other will be the counter sample (to be retained for test by NRL in case of dispute)]. The cartons will be sealed and signed, and handed over/ transferred to the residue - testing laboratory within 24 hours along with the sample slip as per format given in **Annexure-10**. The sample slip should be signed by the farmer, exporter and representative of the laboratory who has drawn the sample. At the time of signing the certificate in this annexure, he will also ensure that a copy of each of the Annexures – 3, 4 and 6(C) have been obtained by him. It is recommended that the laboratories check all the three forms under Annexure-6, i.e., Annexure-6(A) to 6(C) for a better understanding of the use of chemicals on the farm/plot. The lab. representative will also verify the signature of the farmer or his <u>authorised</u> representative on the sample slip with those given on the Annexures-6(A) to (C).
- 5.7 Laboratories **shall not** draw samples from farms/plots under the following conditions:
  - (a) If the farm/plot(s) is/are not actually registered with the Distt. Agri./Hort. Office.
  - (b) If the registration number of the farms/plot(s) is not in the coding format given in para 3.4 above,

- (c) If the farmer/exporter fails to provide a copy of the registration record (Annexure-3) along with sketch/drawing of the lay-out of the adjoining farms/plots (please see para 3.3 above),
- (d) If there is any inconsistency (10% variation is allowed) in the calculations of area of the farm/plot(s) and likely production stated in Annexures-3 (for area purposes) and 6(C),
- (e) Unless there is a clear recommendation by the Agri/Hort Officers in Column 15 of the Annexure-6(C) to this effect,
- (f) If the signature of the farmer or his authorised representative on the sample slip does not match with those given on the Annexure-4 and 6(A) to (C),
- (g) Until the lab. representative has verified that the sample is being drawn from the registered plot,
- (h) Until relevant calculations have been carried out as per procedure given in Annexure-9, and
- (i) Unless the sample slip, duly filled, accompanies the sample. The samples and the sample slip will go together to the laboratory.
- 5.8 For movement of the samples from farm/plot to the laboratories, a record showing the chain of custody in the following format will be maintained and this record will also move with the samples and documents:

Person	Name	Date	Sign
Sampler			
Courier-1			
Courier-2			
Laboratory			

			Lohomotom
			Laboratory
		5.9	Each sample shall be numbered by indicating the token number and farm/plot registration number followed by serial number of the sample slip, for instance, ABCD/01.
		5.10	The representative of the laboratory drawing the sample shall mark the sample with the sample slip number so as to co-relate the sample slip with the sample drawn.
		5.11	All the exporters/recognised packhouses and laboratories shall retain representative samples (see para 7.5) of the exported grapes in their cold storages for a period of 60 days from the date of test report as per directions given in Annexure – 9. The laboratories shall also retain the tokens in their records.
6.	6. Accreditation/ Recognition requirements and the responsibility	6.1	All the nominated laboratories shall be accredited to the National Accreditation Board for Testing and Calibration Laboratories (NABL) and/or accredited to ISO/IEC-17025.
	of Nominated Laboratories	6.2	All the nominated laboratories shall have a valid APEDA recognition under its scheme for laboratory recognition.
		6.3	The laboratories shall test for residue levels of the pesticides (listed in <b>Annexure-11</b> ) to be monitored for exports as per the method of analysis given in AOAC/Codex or, where necessary, as per the validated methods recommended by the NRL.
		6.4	Based on the findings of the previous grape season, soil and water testing will be done in from areas identified by the NRL. The test report should reflect the detection limits and results. Copy of

report shall be provided by the labs. to the farmer/exporter and NRL. 6.5 After ensuring that para 5.7 is complied with, the recognised laboratory shall nominate its representative for drawing samples of grapes, soil and water as per the procedure given in Annexure-9. 6.6 The certificate of residue analysis will be issued as per the format given in Annexure-12. 6.7 The laboratory shall calculate the area of the farm/plot(s) [S.No. 5] and total likely production of the farm/plot(s) [S.No. 6] declared in Annexure-12 on the basis of Annexure-3 (for area purposes) and Inconsistency Annexure-6(C) only. beyond the 10% variation, if any, observed in the two documents shall be immediately reported by them to the NRL [please see paras 5.7 (d) and 8.14]. 6.8 The laboratory will print five copies of Certificate of Residue Analysis as per the details given below: a) First copy - to be printed as, "Exporter's copy", on white colour paper. b) Second copy – to be printed as, "Farmer's copy", on blue colour paper. c) Third copy - to be printed as, "PSC issuing Authority copy", on green colour paper. d) Fourth copy - to be printed as, "Agriculture/Horticulture Officer's copy", on yellow colour paper. e) Fifth copy - to be printed as, "Office copy", of laboratory on pink colour paper. 6.9 The nominated laboratories may use a

unique security paper/systems while

- reporting test results, in which case the colour scheme is not necessary. However, other requirements of this document shall be complied with.
- 6.10 The laboratory will hand over/send by courier the copies of the certificate of residue analysis directly to the concerned as given in para 6.8. In case the name and signature of the exporter is not present on the sample slip (Annexure-10), the "First copy–exporter's copy" will be provided to the farmer.
- 6.11 The yellow copy (fourth copy) of the certificate of residue analysis would be sent to the Agri/Hort Officer (address given in Annexure-4) allotted to the farm for analysis and guidance to farmers.
- 6.12 In case, the test results exceed the MRLs with respect to the destination of the consignment declared by the exporter/ farmer, the nominated laboratory will immediately (within 24 hours) bring the the notice of NRL. matter to Horticulture/Agriculture officer (whose address is given in Annexure - 4) and APEDA along with a copy of the test report giving details of the farms/plots and the pesticides exceeding the levels. The laboratories shall, in case of failed samples, also send the chromatograms, etc. to the NRL by speed-post/courier.
- 6.13 In case a grape sample fails and an internal alert has been issued by the NRL, and the farmer/exporter chooses to have re-sampling done at a later date (see Annexure-10), the laboratory should demand from the farmer/exporter, a copy of the previous test report for a specific attention to the pesticides exceeding the MRL values. In such cases, if the second sample passes the test, the laboratory shall, without delay, intimate the NRL to enable them to revoke the Internal Alert Information, which shall be effective from that date (see para 8.13).

		ı	
		6.14	The nominated laboratories will submit, to the NRL as well as to APEDA, a weekly statement of samples tested as per the format given in <b>Annexure-13</b> .
		6.15	The nominated laboratories are under an obligation to provide access, on demand, to their analysis records (including chromatograms) to authorised officials of APEDA, National Referral Laboratory and the State Govt The inspection may be carried out by NRL without prior notice to the laboratory.
		6.16	The nominated laboratories will participate in the training/inter-lab./proficiency testing programmes organized by the NRL. The laboratories should be ready in all respects by December 2005 for this purpose.
7.	Procedure for issue of Phyto Sanitary Certificate (PSC)	7.1	The farmer/exporter will apply to the PSC issuing authority for issue of Phyto-Sanitary Certificate alongwith the following documents in addition to meeting their other requirements:
			(a) The white copy of residue test report,
			(b) Container loading sheet/packing list,
			(c) Copy of registration record of grape farm/plot(s) [Annexure-3 (for area purposes)] along with the drawing/sketch of the layout,
			(d) Copy of declaration by farmer (given at Annexure-5),
			(e) Farm inspection report (given at Annexure–6 (C),
			(f) Exporter's / Shipper's declaration (given at Annexure-15),
			(g) Pack-house Recognition Certificate issued by APEDA, and

- (h) Self-certified copy of the Certificate of Agmark Grading (CAG) issued by the concerned office of the Directorate of Marketing and Inspection (DMI).
- 7.2 The complete procedure for grant of CAG is set out in **Annexure-14**. DMI will issue the CAG (in the printed forms provided by Apeda to DMI) on-the-spot after inspection. The exporters should ensure availability of the chemicals, apparatus, etc as <u>Appendix (i)</u> to the Annexure-14. A list of DMI offices is at <u>Appendix (ii)</u> to Annexure 14.
- 7.3 Each exporter, at the time of applying for issue of PSC shall give a declaration in **Annexure-15** to the concerned PSC issuing authority. The onus of proving veracity of the contents of the Annexure lies with the exporter/shipper.
- 7.4 The PSC issuing authorities shall issue PSC **only** after satisfying themselves that:
  - (i) all the above documents [7.1(a) to (h)] have been submitted with the application,
  - (ii) the farm/plot(s) is/are actually registered with the District Agri./ Hort. Office,
  - (iii) the registration number of the farms/plot(s) is in the coding format given in para 3.4 above,
  - (iv) there is a clear recommendation by the Agri/Hort Officer in Column 15 of the Annexure-6(C) to this effect,
  - (v) signature of farmer on the sample slip matches with those given on Annexure-4 and 6(A) to (C),
  - (vi) Annexure-12, i.e., the Certificate

of Residue Analysis indicates the Farm/Plot Registration No., and that the Farm/Plot(s) Registration and the Pack-house Registration numbers are the same on all the relevant documents, (vii) the third copy - "PSC issuing Authority copy" on green colour paper has been received and it matches with the white copy submitted by the exporter, (viii) laboratory test reports (please see Annexure-12) do not reflect residue findings above the MRLs (as given in Annexure-11) with respect to the destination of the consignment declared by the exporter/farmer, they have not received an Internal (ix)Alert Information from the NRL (see para 8.12) or, if received, it has been revoked by them based on re-testing (see para 8.13) on the date of issue of the PSC, (x)after physical verification of the produce at the APEDA recognised pack-house, and the quantity of produce covered (xi) by the request for issue of PSC is calculated on the basis Annexure-3 (for area purposes) Annexure-6(C) and mentioned on the lab. test report. 7.5 The PSC issuing authorities shall, at the packhouse, draw a representative sample from the consignment, which will be sealed/marked properly and handed over to the exporter/packhouse for storage (please see para 5.11). 7.6 In case of one grape farm, only one

random sample shall be drawn from the

			consignment meant for export, which will be sealed/marked properly and handed over to the exporter/pack house for storage.
		7.7	PSC issuing authority shall mark the representative sample drawn with the Laboratory Test Report Number(s).
		7.8	The container loading sheet (packing list) should contain details of farmer name, farmer code, quantity per packet, total quantity, etc.
		7.9	Phyto-Sanitary Certificate will not be issued in absence of the test report printed on green paper (see para 6.8) or on a unique security paper (see para 6.9) or in case, the sample is found to contain pesticides exceeding the MRLs prescribed by the importing country.
		7.10	The PSC issuing authorities shall also prepare a weekly report as per the format given in <b>Annexure-16</b> and submit the same to the respective State Directorate of Horticulture/Agriculture for onward transmission to APEDA and the NRL.
		7.11	The PSC issuing Authority, while issuing the PSC, will also return the white copy of the test report to the farmer/exporter after making an endorsement on the test report stating that the PSC has been issued for MTs, out of MTs quantity and the balance left is MTs.
		7.12	The PSC shall be issued by the PSC issuing authorities of the districts where the farms/packhouses are located. A list of PSC issuing authorities authorised to issue PSC for export of grapes is given in <b>Annexure-17</b> .
8.	Responsibi-	8.1	The NRL will monitor the work of

lities of the National Referral Laboratory (NRL)		nominated laboratories by conducting surveillance audit to ascertain that they are following the criteria laid down under this monitoring system.
	8.2	The NRL will compile residue analysis data of the nominated laboratories for each year. On the basis of the data, the NRL will also prepare a plan of action for the following year.
	8.3	The NRL shall draw 5% of the samples directly from the recognised packhouses pertaining to the batches tested by the designated laboratories as a measure of conformity. The NRL shall analyse these samples, report as per the format given in Annexure-13 and integrate these report in the consolidated report.
	8.4	The NRL shall also evaluate 5% test data of the samples analysed by the nominated laboratories pertaining to the batches tested by the nominated laboratories as a measure of conformity.
	8.5	Where residue levels are found to be higher than permitted levels, depending upon the destination of the consignment declared by the exporter/ farmer, the NRL will advise the exporters/farmers about the control measures to be taken.
	8.6	The NRL shall evaluate the soil & water test reports expeditiously and suitably advise the concerned farmer/ exporter and the Agri/Hort Officer.
	8.7	The NRL shall submit fortnightly statement of consolidated test reports to APEDA & State Governments as per the format given in <b>Annexure-18</b> .

- 8.8 The NRL shall organize training on testing of each residue or groups of residues for the nominated laboratories as well as the farmers. 8.9 NRL shall organize the inter-laboratory/ proficiency testing 3 - 4 times during the grape season and guide the laboratories. 8.10 The NRL shall organize interactive meetings between various stakeholders on a regular basis. Participants in these meetings shall invariably include farmers, exporters, agri/hort officers, PSC issuing authorities. Agmark officials. pesticide registration authorities and APEDA. 8.11 The NRL shall update itself, APEDA, State Governments and the nominated laboratories with regard to the list of pesticides and their MRLs. NRL will also prescribe the method of sampling/ testing/analysis and validation. 8.12 Upon receipt of an alert notice from a nominated laboratory about a failed sample, the NRL shall, without delay, and in any case within 24 hours unless the NRL considers it necessary to carry out any investigation, issue an Internal Alert Information to the State Govt., exporters. PSC issuing authorities, Laboratories and APEDA under intimation to the farmer in respect of the farms in case of detection of higher residues or major elements than the limits prescribed in this document as
  - 8.13 In case a grape farm/plot, on re-testing of a sample, passes the MRL test (see

Annexure - 19.

amended from time to time. A format of Internal Alert Information is given in

			para 6.13), the NRL shall, without delay, revoke the Internal Alert Information, which shall take effect on that date. In this regard, the NRL shall intimate all concerned about the new status of the farm/plot(s).
		8.14	In the event of any report of inconsistency received from a laboratory in terms of para 6.7 above, the NRL shall immediately take corrective action through interaction with the State Agri/Hort offices.
9.	Powers of National Referral Laboratory	9.1	The NRL shall have the right to draw samples from registered grape farms, packhouses and laboratories.
	Laboratory	9.2	The NRL shall have the right to verify analysis data corresponding to the samples drawn and/or tested by the designated laboratories.
		9.3	The NRL shall have the authority to recommend to APEDA and/or NABL, derecognition of nominated laboratories in the event of non-compliance with the procedure for drawl of samples, testing of grapes, etc.
10.	Overall Monitoring	10.1	Export of grapes will take place only from the registered farms/plots. Apeda will develop a web-based data-base of registered farms at the plot level, which shall be hosted on the Apeda website. This data-base shall also be used by the laboratories for sampling purposes (see para 5.4).
		10.2	Export of grapes will take place only if these are processed and packed in packhouses recognised by APEDA.
		10.3	APEDA may inform the Governments of importing countries and the European Commission the names, addresses of recognized packhouses as well as the designated laboratories and will also display the list on its website.

		10.4	APEDA will regularly monitor the functioning of each nominated laboratory to ensure implementation of the procedures laid down in these guidelines based on its testing capacity for pesticide residue analysis.
		10.5	APEDA will evaluate the weekly test results submitted by the nominated laboratories and will require that the control measures suggested by the NRL be implemented by the State Govt. or laboratory, as applicable.
		10.6	Where necessary, APEDA will nominate a Committee consisting of the representatives of exporters/association, designated laboratories and Apeda under the leadership of National Referral Laboratory. As a test, the committee will evaluate the procedure followed by the exporters. A sample size of 5% covering both small and large packhouses will be taken for the purpose. Complete records of 5% quantity of grapes, taken on a random basis, exported by the exporter will be checked at the end of the season.
		10.7	APEDA will assess the work carried out by the NRL with respect to the responsibilities laid down in this document as amended.
11.	Penal Provisions	11.1	In the event of breach of this regulation for controlling pesticides residues in fresh grapes, APEDA may initiate action as per the provisions of section 19(3), Chapter-V of APEDA Act, 1985 (Extract from APEDA Act given in <b>Annexure-20</b> ), in addition to the following:
			a) Cancellation of the Registration-cum- Membership Certificate of exporters.
			b) Derecognition of packhouses.
			c) Notifying to DGFT for cancellation of

Import-Export Code No. allocated to such exporters.
d) Any other action as deemed fit.

Date : September 19, 2005 (K S MONEY)
Place : New Delhi CHAIRMAN, APEDA

Annexure-1

CIRCULAR NO. 91-4/95 PQD DATED 29<sup>TH</sup> FEBRUARY, 2000

ार प्रानुता : प्रोटेक्शन Tele an : PROTECTION

देलीफॉन : Telephone :

पत राष्ट्रया No. 91-4/95 PQD

भारत सरकार . Government of India

कृषि मंत्रालय

MINISTRY OF AGRICULTURE

(कृषि एवम् सहकारिता विभाग)

(DEPARTMENT OF AGRICULTURE AND CO-OPERATION)

वनस्पति रक्षा, संगरोध भीर संग्रह निदेशालय

DIRECTORATE OF PLANT PROTECTION, QUARANTINE & STORAGE

एन. एन.-4, फरीदावाद (हरियाणा) N. H.-IV, FARIDABAD (HARYANA)

To

বিনাক 19 . Dated 29th Fs 19 2000

All PSC issuing Officers (As per List attached)

Sub: Issuance of Phytosanitory Certificate(s) after pesticides residue tests for exportable grapes. Regarding.

The problem of pesticide residues/arising out of non observation of Good Agricultural Practices (GAP) at farm/erchard level and subsequent rejection of expert consignment of plants and Plant products have been major concern to the Government. Several meetings/Conferences/Workshops has been organised to discuss the problem and came out with remedial measures by Deptt. of Agriculture, ICAR/CSIR etc. However, at present Expert promotion Council & APEDA have been notified under Expert (Inspection & quality Control) Act, 1963 to oversee, Coordinate are issue necessary certificate that the Commidities satisfied the canditions relating to Control and inspection. This also includes the conformation to all required parameters including permissible limits of maximum residue limits of pesticides in the products/Commodities.

2. Perhapes keeping all this in view APEDA has recegnised eight laboratories (Annexure) for issuemance of pesticides residue certificates for exportable graps. It is therefore, requested to check /verify the Pesticides Residue Cartificate for exportable graps before issuemace of Phytosanitory Certificates to the Exporter(s) by notified lab.

Encl:As above.

Yours faithfully,

(M.A. ANSARI)
Deputy Director (Ente.)
for Plant Pretection Advis
to the Government of India

opy forwarded to Scheme Officers PP-I Section, Deptt. of Agri. & Cooperation, K.B. New Delhi for information.

2. General Manager, APEDA, Bhikaji Cama Place, N. Delhi-6d in reference to his letter of even number dated. 18.02.2000.

(M.A. AHSARI)

#### APPLICATION FOR REGISTRATION OF GRAPE FARM/PLOT

(TO BE SUBMITTED BY THE FARMER)

To:	:								
Talul Distr	culture/H ka/Mand ict		Officer						
	Sub: Registration of Grape Farm for Exports								
Dear	Sir,								
	are reque s follows		dly regis	ter my name	as grapes farm	ner. Other necessary details			
1) 2) 3) 4) 5) 6) 7) 8) 9)	Name of the farmer with address Farm/Plot location along with maps/layout of the plot(s) (please highlight late registration areas clearly) Taluka/Mandal District State Telephone No. E-mail address Total farm area (in Ha.) Number of plots in the farm with area of each plot: (please see paras 3.4 to 3.9)								
	PLOTS	SURVEY/	AREA	VARIETY	LATE REGN.	]			
	Plot 01	GAT No.	(Ha.)		(Yes/No)	1			
	Plot 02					-			
	etc.					1			
10) 11) 12) 13) 14) 15)	Crop variety & total area cultivated plot-wise Total likely production (in MT) Date of plantation (month & year) plot-wise Probable date of harvesting Pack-house Registration No., if any, and its validity								

Date: Signature of the Farmer Place:

#### Annexure-3

#### REGISTRATION RECORD OF GRAPE FARM/PLOT

(TO BE MAINTAINED BY THE AGRICULTURE/HORTICULTURE OFFICER)

S.	Date of	Name	Location of		Crop &	Date of	Date of	Likely	Name of	RCMC	Packhouse
No	Registration	of	farm/plot	Number of	variety and	planting	Pruning	production	Exporter	No. of	Registration
		farmer	*	the	total area			in the		Exporter	Number &
			**	farm/plot	cultivated			current year			Validity
								(in MT)			
1.	2.	3.	4.	5.	6.	7.	8.	9.	***10.	***11.	***12.

<sup>\*</sup> Drawing/layout of the farm/plot(s) also showing the adjoining properties <u>must</u> be enclosed.

It is certified that the registration details of the above plot has been entered on the web-based date-base maintained on the Apeda web-site.

Date:	Signature of the farmer	Signature of Agriculture/Horticulture Officer
		Place:
		Name and Signature:
		Official address of Agriculture/Horticulture Officer
		(mandatory)

<sup>\*\*</sup> The drawing/sketch of the layout <u>must</u> be signed by the Agri/Hort Officer.

<sup>\*\*\*</sup> Optional entries

#### Annexure-4

#### FIELD PESTICIDE APPLICATION RECORD

(TO BE MAINTAINED BY THE FARMER/EXPORTER)

[ copy to be given to authorized representative of the laboratory at the time of sampling ]

1) Farm/Plot Registration Number :
2) Name of the farmer/operator with address :
3) Farm location (lay out/benchmark) :
4) Total area of the registered farm/plot (Ha) :
5) Name of grape variety :
6) Date of pruning :
7) Pesticide application machinery used :
8) Pack-house Registration No., if any, and its validity :
9) Technical authorization for use :

Sr No	Date	Days after pruning	Trade name of pesticide	Active ingredi- ent	Batch No.& Date	Target pest	Preventive/ curative	Pesticide gm/ml per litre	Pesticide quantity per plot *	Water per plot *	Pre- harvest Interval (PHI)	Days to harvest  Est.   Actual	Time of Spray	Name & sign of operator
1.	2.	3.	4.	5.	6.	7.	8.	9.	10.	11.	12.	13.   14.	15.	16.
												1		

<sup>\*</sup> Plot size constitutes a maximum 1 (one) Ha (see para 3.5).

Date:	
Place:	Signature of the Farmer/Authorised Operator
	Address
	(mandatory)

Checked by Agriculture/Horticulture Officer Name and Signature: Official address of Agriculture/Horticulture Officer (mandatory)

#### **DECLARATION**

(TO BE GIVEN BY THE FARMER TO THE EXPORTER)

gra	, resident of and having apper farm with Farm/Plot(s) Registration Nos, hereby, retify that:
1)	All plots under my/our farm (including those that are not intended to be utilized for export purposes) have been registered with the District Agri./Hort. Office by following the procedure laid down in this document.
2)	On, I have submitted the grape samples to (laboratory) for testing. After drawl of samples as per procedure prescribed in Annexure-9 of the regulation of export of fresh grapes through control of pesticide residues, I have not sprayed any kind of pesticides, insecticides, fungicides, weedicides, including herbal products (excluding growth regulators) on the grape farm/plot.
3)	Harvesting of MTs/Kgs. of grapes from my farm/plot(s) has been carried out under my supervision on and the grapes have been stored in numbers of crates/boxes/etc.
4)	I propose to effect export of the harvested grapes myself/through M/s (exporter). The address of cold storage/packhouse will be as follows:
	(APEDA Registration No. of pack house and its validity)
5)	The balance quantity of approximately MTs/Kgs. Or grapes remaining in my farm/plot shall be informed to the District Agriculture/Horticulture Office.
Date: Place:	Signature of farmer and Farm/Plot Registration Numbers

# Inspection report of Grape Farm/Plot To be maintained by the Agriculture/Horticulture Officer and Farmer First Inspection Report

(At the time of registration/renewal of registration)

1.	Name and address of the	Name
	Farmer/Grower	At. Post
	,	Taluka/Mandal
		District & State
		Phone No.
2.	Farm/Plot Registration No. (in case of	
	renewal)	
3.	Address of the Farm/Plot	At. Post
	·	Taluka/Mandal
		District
		State
4.	Total area of the Farm/Plot	Survey/Gat. No
	Map of the Farm/Plot (indicate the all	Areaha.
	sides of farm crops are grown)	
5.	If late registration (before verasion),	
	indicate areas demarcated [see para	
	3.3 and 4.2]	
6.	Whether Farm/Plot is certified for	Certificate No
	Good Agriculture Practices (GAP). If	Date
	so, attach copy of valid certificate	
7.	Last year's export details	
	a) Quantity (MT)	
	b) Name of Exporter	
	c) Name of packhouse	
	d) Name of laboratory where sample	
	was analysed	
8.	Whether Internal Alert Notice issued	Yes/No
	by NRL, Pune in 2005 grape season	(If yes give details of the alert notice)
9.	Date of Pruning	
10.	Condition of the crop relating to pests	
	and diseases and stage of crop	
11.	Recommendations of inspecting	Yes/No
	authority (whether farm/plot is fit for	
	registration/renewal of registration)	(if no, give specific reason)
12.	Date of Inspection	

It is certified that the registration details of the above plot has been entered on the web-based date-base maintained on the Apeda web-site.

Signature of Farmer/Grower Signature of Inspecting Officer

Name and

Full address of the Inspecting Officer

with seal

CC: Farm/Plot Registration Authority

# Inspection report of Grape Farm/Plot To be maintained by the Agriculture/Horticulture Officer and Farmer Second Inspection Report

(60 – 90 days after the first inspection)

1.	Farm/	Plot Registration No.				
2.	Survey					
3.		Certificate No., if any				
4.		and address of the Farmer/	Name			
	Growe	,	At. Post			
			Taluka/Mandal			
			District			
			State			
		0.1 5 151	Phone No.			
5.	Addres	ss of the Farm/Plot	At. Post.			
			Taluka/Mandal			
			District			
6.	First I	naneation Depart No. & Data	State			
7.		nspection Report No. & Date tion of the crop relating to pests				
' ·		iseases, stage and quality of the				
	crop	socios, stage and quanty of the				
	0-0P					
	a)	Stage of Crop	Yes/No			
	,	•	·			
	b)	Powdery mildew	Yes/No			
	,	-				
	c)	Downy mildew	Yes/No			
	<i>d</i> )	Anthracnose	Ves/No			
	d)	Alluliacilose	Yes/No			
	e)	Mealy bugs	Yes/No			
	~ <i>,</i>	month of the second of the sec	100,110			
	f)	Thrips	Yes/No (if yes, give the names of			
	,	-	pests and diseases)			
	g)	Other pests and diseases	, 			
	h)	Any other observations				
		concerning quality				
	TT71 .1		X7 / NT			
8.		ner pesticide spraying schedule	Yes/No			
0	_	per NRC recommendation	(if no, please substantiate)			
9.		in implementation of first				
	-	etion recommendations (S.No.10 m 6-A) by the farmer				
	OI FOI	in o-aj by the larmer				

10.	Likely total production of the	
	farm/plot per hectare (MT)	
11.	Tentative date of harvesting	
12.	Name of laboratory where samples	
	likely to be analysed	
13.	Name of exporter through whom	
	grapes likely to be exported	
14.	Name and address of packhouse	
	where the grapes will be packed	
	(please give Packhouse Recognition	
	No. and its validity)	
15.	Advice/Recommendation given to the	
	farmer regarding pest and disease	
	incidence and quality of grapes	
16.	Date of inspection	

Signature of Farmer/Grower

Signature of Inspecting Officer Name and Full address of the Inspecting Officer with seal

CC: Farm/Plot Registration Authority

#### Annexure -6(C)

# Inspection report of Exportable Grape Farm/Plot To be maintained by the Agriculture/Horticulture Officer and Farmer <u>Third Inspection Report</u>

#### (maximum 20 days before sampling)

(copy must be given to representative of laboratory at the time of sampling)

1	Form / Plot Designation No.	
1. 2.	Farm/Plot Registration No.	
	Survey No.	
3.	GAP Certificate No., if any	NT
4.	Name and address of the Farmer/	Name
	Grower	At. Post
		Taluka/Mandal
		District State
		Phone No.
5.	Address of the Form /Dlot	At. Post.
5.	Address of the Farm/Plot	
		Taluka/Mandal District
		State
6.	Total area of the farm/plot (Ha)	State
7.	Second Inspection Report No. & Date	
8.	Condition of the crop relating to pests	
	and diseases and quality of the crop	
	and discuses and quanty of the crop	
	a) Powdery mildew	Yes/No
		2 3 3 7 2 1 3
	b) Downy mildew	Yes/No
	,	,
	c) Anthracnose	Yes/No
	d) Mealy bugs	Yes/No
	e) Thrips	Yes/No
		T7 /T7 //C 1 11
	f) Other pests or diseases	Yes/No (if yes, give the names of
	A 41 1	pests and diseases)
	g) Any other observation	
	concerning quality (browning,	
9.	etc.) Explain implementation of second	
9.	inspection recommendations (S. No.	
	15 of Form 6-B) by the farmer	
10.	Likely total harvest of the farm/plot	
10.	(MT)	
11.	Tentative date of harvesting	
12.	Name of laboratory where samples	
14.	being analysed	
	being analysed	

13.	Whether pesticide spraying schedule	Yes/No
	has been as per NRC	(if no, please substantiate)
	recommendation	
14.	Whether farmer has followed other	Yes/No
	advice/recommendations of Agri/	(if no, please substantiate)
	Hort Officer during the year.	
15.	Whether sampling should be done by	Recommended/Not Recommended
	laboratory (please see para 4.6 of	
	regulation)	
16.	Reasons for not recommending drawl	
	of samples (please see para 4.6 of	
	regulation)	
17.	Advice/Recommendation given to the	
	farmer concerning incidence of pests	
	& diseases and quality of grapes at	
	this stage.	
18.	Date of inspection	

Signature of Farmer/Grower

Signature of Inspecting Officer Name and

Full address of the Inspecting Officer

with seal

CC: 1. Farm/Plot Registration Authority

2. Representative of the laboratory

#### ENDORSEMENT BY THE SAMPLE DRAWING LABORATORY

This is to certify that I have personally drawn the samples of grapes from this plot, for the purposes of laboratory analysis and by adopting the procedure given in Annexure-9 of the 'Regulation of export of fresh grapes to the European Union through control of pesticide residues'.

Date: Signature Name of authorized: Place:

representative of Nominated Laboratory Official address

### PESTICIDES RECOMMENDED FOR THE CONTROL OF VARIOUS DISEASES AND INSECT PESTS BASED ON THE STUDIES AT NRC GRAPES AND AICRP ON GRAPES OF ICAR



## NATIONAL RESEARCH CENTRE FOR GRAPES (Indian Council of Agricultural Research)

P.B. No. 3, Manjri Farm P.O., Solapur Road, Pune - 412 307, India.

Tel.: 020-26914245, 25169101 Fax: 020-26914246

E-mail: dir\_nrcg@vsnl.net, nrcgrape.mah@nic.in Website: http://nrcgrapes.mah.nic.in

S. No.	Pesticide recommended	Nature of	Dose on formulation	MRLs			Pre-harvest Interval
	for major disease and	pesticide		EU	(mg/kg)		in Days (PHI)
	pest		basis	ŁU	UK	Nether lands	
I	Downy Mildew				l	101100	
1.	Mancozeb 75 WP, 35 %SC	NS	1.5-2.0 g/L	2.00	2.00	2.00	66
2.	Ziram 80 WP, 27 SC	NS	1.5-2.0 g/L, 3.5 ml/L	2.00	#	2.00	66
3.	Propineb 70 WP	NS	3 g/L	2.00	2.00	2.00	40
4.	COC 50 WP, 50WG	NS	2.5 g/L, 2.4g/L	#	#	Cu = 20.00	42 (Avoid using after fruit set)
5	Copper hydroxide 77WP	NS	2.0 g/L	#	#	Cu = 20.00	42 (Avoid using after fruit set)
6.	Bordeaux Mixture	NS	Pre-sprouting 1.0 % Post-sprouting 0.5%	#	#	Cu = 20.00	42 (Avoid using after fruit set)
7.	Captan 50 WP, 75WP	NS	2.5 g/L, 1.67 g/L	3.00	3.00	3.00	30
8	Chlorothalonil 75WP	NS	2.0 g / L	1.00	1.00	1.00	60
9.	Fosetyl Al 80WP	S	1.4-2 g/L	#	#	0.20	30
10.	Metalaxyl + Mancozeb 8%+64 WP	S+NS	2.5 g/L	2.00+ Mancoze b 2.00	2.00+ Mancoze b 2.00	2.00+ Mancoze b 2.00	66
11.	Cymoxanil + Mancozeb 8%+64 WP	S+NS	2 g/L	#+ Mancoze b 2.00	0.10 + Mancoze b 2.00	0.05 + Mancoze b 2.00	66
12	Dimethomorph 50WSG + Mancozeb	S + NS	0.5 to 0.75 g/L + 2g/L	#+ Mancoze b 2.00	#+ Mancoze b 2.00	0.05 + Mancoze b 2.00	66
II	Powdery Mildew						
13.	Penconazole10 EC	S	0.5 ml/L	0.20	0.20	0.20	50
14.	Triademefon 25 WP	S	0.5-1.0 g/L	2.00	2.00	2.00	45
15.	Hexaconazole 5 EC, 5SC	S	1.0 ml/L or 0.5 ml/L along with 5 g/L potassium bicarbonate	0.10	0.10	0.10	38
16.	Myclobutanil 10 WP	S	0.4 g/L	1.00	1.00	1.00	30
17.	Dinocap 48 EC	NS	0.3 - 0.35 ml/L	#	#	0.05	50
18.	Sulfur 40 SC, 55.16 SC, 80 WP, 80 WDG, 85 WP	NS	3 ml, 3ml, 2.5 g, 1.87-2.5 g, 1.5-2 g per L respectively	#	#	50.00	Avoid using after fruit set
19.	Potassium bi-carbonate	NS	5 to 10 g / L				
20.	Azadirachtin (0.03%) (Tricure)	Neem based EC formulation	4 ml/L	1			2

S. No.	Pesticide recommended for major disease and	Nature of pesticide	Dose on formulation		MRLs (mg/kg)		Pre-harvest Interval in Days (PHI)
	pest	•	basis	EU	UK	Nether lands	. ,
III	Anthracnose					iuius	
2a.	Ziram 80 WP, 27 SC	NS	1.5-2.0 g/L, 3.5 ml/L	2.00	#	2.00	66
3a	Propineb 70 WP	NS	3 g/L	2.00	2.00	2.00	40
4a.	COC 50 WP, 50 WG	NS	2.5 g/L, 2.4g/L	#	#	Cu = 20.00	42 (Avoid using after fruit set)
5a.	Copper hydroxide 77 WP	NS	2.0 g/L	#	#	Cu = 20.00	42 (Avoid using after fruit set)
21.	Iprobenphos 48EC	NS	2.0 ml/L	#	#	#	50
22.	Carbendazim 50 WP, 46.27 SC	S	3 g/L, 1 ml/L	2.00	2.00	2.00	50
IV	Post harvest berry r	<u>ots</u>					
23.	Iprodione 50WP	NS	2.0 g / L	10.00	10.00	10.00	7
V	Flea beetles						
24.	Carbaryl 50 WP	NS	2.0 g/L	3.00	5.00	3.00	42
25.	Imidacloprid 200 SL	S	0.3 ml/L	#	#	1.00	60
26.	Thiamethoxam 25WG	S	0.25 g/L	#	#	0.05	40
27.	Lambda-cyhalothrin 5EC/CS	NS	0.25 ml/L	0.20	0.20	0.20	30
VI	Thrips and Jassids						
26a.	Thiamethoxam 25 WG	S	0.25 g/L	#	#	0.05	40
28.	Spinosad 45SC	S	0.25 ml/L	#	0.5	#	28
29.	Emamectin benzoate 05 SG	S	0.22 g/ml/L	#	#	#	25
30.	Difenthiuron 50 SC	S	0.80 g/ml/L	#	#	#	45
31.	Dimethoate 30 EC	S	1 ml/L	0.02	0.02	0.02	(Should not be used after blossom)
32.	Endosulfan 35 EC	NS	2ml/L	0.50	0.50	0.50	65 (Should not be used after 5 mm berry size)
20a.	Azadirachtin	Neem based EC formulation	0.3 %, 1% & 5% @ 7.5, 5 &2 ml/L				3
27a.	Lambda-cyhalothrin 5EC/CS	NS	0.25 ml/L	0.20	0.20	0.20	30
25 a.	Imidacloprid 200 SL	S	0.3 ml/L	#	#	1.00	60
VII	Mealy bugs						,
33.	Chlorpyriphos 20 EC	NS	2.0 ml/L	0.50	0.50	0.50	Only permitted before bud break or as stem treatment
34.	Malathion 50 EC	NS	2.0 ml/L	0.50	0.50	0.50	40
35.	Phosalone 35 EC	NS	2.0 ml/L	1.00	1.00	1.00	40
36.	Methomyl 40 SP	NS	1.0 g/L	0.05	0.05	0.05	40
37.	Dichlorvos 76 WSC	NS	2.0 ml/L	0.10	0.10	0.10	15
20b.	Azadirachtin	Neem based EC formulations	0.3 %, 1% & 5% @ 7.5, 5 &2 ml/L				3

S. No.	Pesticide recommended	Nature of	Dose on		MRLs		Pre-harvest Interval
	for major disease and	pesticide	formulation		(mg/kg)		in Days (PHI)
	pest		basis	EU	UK	Nether	
						lands	
VIII	<u>Caterpillars</u>						
35a.	Phosalone 35 EC	NS	2.0 ml/L	1.00	1.00	1.00	40
33a.	Chlorpyriphos 20 EC	NS	2.0 ml/L	0.50	0.50	0.50	Only permitted before
							bud break or as stem
							treatment
36a.	Methomyl 40 SP	NS	1.0 g/L	0.05	0.05	0.05	40
28a.	Spinosad 45 SC	S	0.25 ml/L	#	0.50	#	20
27b.	Lambda-cyhalothrin	NS	0.25 ml/L	0.20	0.20	0.20	30
	5EC/CS						
20c.	Azadirachtin 0.3%, 1%,	Neem based	0.3 %, 1% & 5%				3
	5%	EC	@ 7.5, 5 &2 ml/L				
		formulations	<i>O</i> ,				
IX	<u>Mites</u>						
38.	Dicofol 18.5 EC	NS	1.0 ml/L	2.00	2.00	2.00	50
30a.	Diafenthiuron 50 SC	S	0.8 ml/L	#	#	#	45
20c.	Azadirachtin 0.3%, 1%,	Neem based	0.3 %, 1% & 5%				3
	5%	EC	@ 7.5, 5 &2 ml/L				
		formulations	,				

NS= Non systemic

S= Systemic

# = No MRLs given as yet

### <u>Note</u>

- All the doses mentioned are for high volume sprayers, where normal spray volume is 1000 L/ha. Spray volume can, however, be changed as per efficiency of sprayers used.
- After fruitset, all fungicides containing Mancozeb or dithiocarbamates and Sulphur should be avoided.
- Dinocap should not be used when tender shoots are present in canopy.
- Recommended PHI will be valid only if maximum 2 sprays are applied per fruiting season at 7-15 days interval at recommended doses.

# LIST OF NOMINATED LABORATORIES

(RECOGNISED BY APEDA OR ACCREDITED TO NABL/ISO-17025)

S. No	Name of the Laboratory	Status
1)	National Research Centre for Grapes P.B. No. 3, PO Manjiri Farm P.O. Solapur Road Pune – 412 307 (Maharashtra) Phone: 91-20-26914245, 26914246 Fax: 91-20-26914246 E-mail: nrcgrape@mah.nic.in	National Referral Laboratory for Grapes
2)	Geo-Chem Lab Pvt. Ltd., Mumbai 36, Raja Industrial Estate, 1st Floor, Purushottam Kheraj Marg, Mulund (West), Mumbai – 400 080. Phone: 022-55974999 Fax: 022-55974616 E-mail: neel@geochemgroup.com laboratory@geochemgroup.com	Accredited to NABL/ISO-17025, recognized by APEDA
3)	Insecticide Residue Testing Laboratory Krishibhavan, Shivajinagar, Pune – 411 005 Phone: 020-25534348, 25281186 Fax: 020-25537695, 26131064 E-mail: drabhay@satyam.net.in irtl@rediffmail.com	Government laboratory recognised by APEDA
4)	Regional Agmark Laboratory, TPS – III, Plot No. 274, Senapati Bapat Road, Near Bombay Drug House, Mahim Mumbai – 400 016 Phone: 022 – 24370448 Fax : 022 – 24379636 E-mail: dmilmh03@hub.nic.in	Government

5)	Reliable Analytical Laboratory A-1, 5 Acres, Kothari Compound Tiku - ji - ni Wadi Road Manpada, Thane (W) – 400 607 Phone: 022-25899490, 25899491 Fax : 022-25899492 E-mail: reliablelabs@vsnl.net reliablelabs@hotmail.com	Accredited to NABL/ISO-17025, recognised by APEDA
6)	Vimta Labs Ltd. 142, IDA, Cherlapally, Hyderabad – 500 051. Phone: 040-27264141 Fax: 040-27263657 E-mail: crm@vimta.com sudhakar@vimta.com	Accredited to NABL/ISO-17025, recognised by APEDA
7)	SGS India limited, 304 - 305, Ist Floor, Anna Salai, Teynampet, Chennai - 600 018 Phone: 044 - 24470184, 24473929 Fax : 044 - 24470317 E-mail: mariappan_meena@sgs.com vk_gupta@sgs.com	Accredited to NABL/ISO-17025, recognised by APEDA
8)	Shriram Institute for Industrial Research Plot 14 & 15 Sadarmangla Industrial Area, White Field Road, Bangalore - 560 048 Phone: 080-28410165, 28412842 Fax: 080-28410189 E-mail: srisrb@vsnl.net.in sribglr@bgl.vsnl.net.in	Accredited to NABL/ISO-17025, recognised by APEDA

#### PROCEDURE FOR SAMPLING OF GRAPE FARM/PLOT

(TO BE FOLLOWED BY NOMINATED LABORATORIES/NRL)

### A. Procedure for sampling table grapes for analysis of pesticide residues

### 1. Who will draw the sample?

Individuals authorized by the nominated laboratory by the APEDA (as per Annexure 8) will only draw the samples.

- Individuals authorized for the sampling table grapes should have letter of authorization from the recognized laboratories.
- Individuals authorized for the sampling should have Identity card issued by the laboratory.

### 2. From which vineyard sample is to be collected?

The samples will be drawn only from those vineyards which are registered for export with the District Superintending Agriculture / Horticulture Officer of the respective State Govt. Before sampling, following documents pertaining to the registered vineyard will be verified by the authorized individual of the laboratory / department.

- Registration Certificate issued by the State Government.
- Registration Record of Grape Farm / Plot (Annexure 3).
- Field Pesticide Application Record maintained by the farmer/exporter (Annexure 4).
- Third Inspection Report of the Agriculture / Horticulture Officer [Annexure 6 (C)]. It is recommended that Annexure 6 (A) and 6 (B) should also be seen.
- Sample slip signed by the farmer and exporter (Annexure 10).

#### 3. Locate the block from where the sample is to be drawn

Information given in, Annexure – 4 and Annexure – 10 are used to locate the block. It is also expected that the sketch of the block/Plot is available with the first Inspection Report [Annexure – 6(A)] of the Agriculture / Horticulture Officer. Block, thus, may be identified on the basis of name of the block / plot, direction, nearness to the landmarks such as road, well, pump house, shed etc.

- Area of the block / plot from where the sample is to drawn should not exceed 1 ha. In case, the area is above 1 ha, additional samples for every one ha are to be drawn.
- Area / block / section / plot selected for sampling should have the same date of pruning or such that the differences between two pruning dates are not more than 15 days, expected date of harvest and schedule of pesticide applications. In case, the above aspects are not same, separate sample should be drawn from each

variation block. Area should be considered as one section, which should not be larger than 1 ha for collecting one sample.

- Separate Annexure 4, Annexure 6(A), 6(B) and Annexure 10 should be obtained for each section / area / block /plot selected for sampling.
- · Area can be determined on the basis of example given below:

Suppose the row-to-row distance is 6 feet and plant-to-plant distance is 4 feet.

Total area occupied by one vine = 24 sq. ft.

Area of one hectare ≅ 10000 sqm, which is equal to 110889 sq. ft

Total No. of vines in one hectare = 110889/24

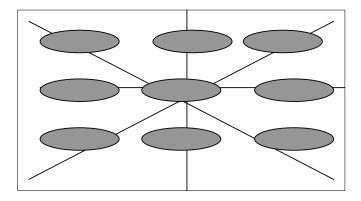
= 4620 vines

So, one hectare contains 4620 vines spaced at 6ft. by 4 ft. distance.

### 4. Collection of Sample

Sample collected should be most representative to the section / block / area /plot selected. To ensure the same


- Smallest unit for sampling should be a full bunch, not the part of bunch.
- Size of the bunch selected for sampling should be closer to the export grade / size available in block. Sampling of the undersized and oversized bunches to be avoided.
- Bunches hidden in the canopy, or showing infestation of insect pest (thrips, mealy bugs) or diseases (powdery mildew) or any disorder (pink berries, cracking, abnormal stains or scorching on berries) is to be avoided for sampling
- Bunches, which are compact, and having undersized (less than 14 mm) berries to be avoided for sampling.
- Sample bunches should be collected from all over the section selected for this purpose.
- The selected Section / area / block / plot may be divided into number of spots as shown the diagram below and about 2 vines may be selected from each spot for sampling.



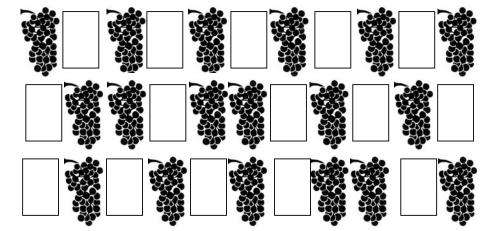
- In case if the section is big, spots could be more than 9 and less in any case.
- Selected spot may have about 20 to 30 vines. From these vines, one or two vines may be selected randomly for sampling. However, selected vines should not be

- abnormal in terms of less canopy, less number of bunches, infected with insect pests, physically damaged etc.
- From each selected vine one or two bunches depending upon size should be harvested for sampling. Bunch should be cut, above the knot on the peduncle with the help of secature. Total weight of the sample collected at each spot should be about 1.5 kg and will be called as **Primary Sample**.
- All primary samples from one section will be mixed and will be called as **Bulk Sample**. The size of the bulk sample should be atleast 12 kg from about 1 hectare area.
- **Laboratory Sample** will be drawn from Bulk sample by randomly selecting the bunches as shown below:

### 4.1 Bulk Sample (12 kg)



4.2 Randomly select bunches for Laboratory Sample (5 kg) following reduction principle as shown below:




# 4.3 Out of 5 kg sample for laboratory, pack separately in two boxes, 3 kg sample for analysis and 2 kg for storage.

- $\triangleright$  The counter sample to be stored should be immediately kept in the cold storage at  $0 \pm 1$ °C with 90-95% relative humidity for a period of 60 days from the date of issue of test report of the sample.
- > Data logger should be installed in a cold room for recording temperature and humidity from time to time.
- > It is the responsibility of the laboratory to see that the seal of the storage sample is kept intact till such time the sample is required to be in case of dispute.

### 3 kg to be utilized for analysis

2 kg to be stored in cold storage





### 5. Packing and transport of sample

Two samples should be packed separately in clean and virgin corrugated cardboard box designed for transport of grapes. The boxes should be sealed with brown packing tape. Sampling slip (Annexure – 10) should be kept in polyethylene cover and the polyethylene cover should be inserted in the box. The boxes should be labeled from outside with the following information :

- Grape Sample For Residue Analysis
- Sample slip number
- Date of sampling
- Name of authorized representative of the laboratory

Sealed Sample should be delivered to the laboratory within 24 hrs of sampling.

### 6. List of Material required for sampling

- Secature or harvesting scissor
- Paper bags or polythene bags
- Paper, markers, pencils
- Hand glove
- Corrugated cardboard boxes of 5 kg capacity
- Labels
- Thread
- Cello tape, packing tape
- Seal
- Weighing balance
- Rings for measuring berry diameter.

### B. Procedure for Sampling Soil for Monitoring Banned Organochlorines

In case of vineyards, were the fruits containing banned organochlorines where found in the last season soil samples shall be collected by following standard procedure and analysed for these chemicals.

### C. Procedure for Sampling Irrigation Water for Monitoring Banned Organochlorines

In case of vineyards, were the fruits containing banned organochlorines where found in the last season water samples shall be collected by following standard procedure and analysed for these chemicals.

# **SAMPLE SLIP FOR GRAPES**

(TO BE GIVEN BY FARMERS/EXPORTERS)

FIRST SAMPLE/RE-SAMPLE	Sample Slip No
(see para 6.13; strike out whichever is not	

1)	Name & address of the farmer	
2)	Farm/Plot Registration No.	
3)	Token No., if any	
4)	Address/location of the sampled	
	farm/ plot	
5)	Crop and variety	
6)	Total area of the farm/plot(s)	
	covered by this sample slip	
7)	Likely production (in Kgs.) as per	
	Annexure 6 (C) covered by this	
	sample slip	
8)	Crop condition pertaining to pests	
	and diseases	
9)	Weight of total sample drawn (per	
	Ha or less)	
10)	Weight of the laboratory sample	
	(including storage sample)	
11)	Date of drawl of sample in the field	
12)	Whether soil or water has been	
	tested (please attach copy of report)	
13)	Pack-house Regn. No. & its validity	
	(if applicable)	
Copy	of Annexure–3, Annexure–4,and Anne	xure-6(C) are enclosed.
D 4	C:	C:
Date	8	Signature of Farmer
Place	: (Name of Exporter)	(Name of Farmer)
	CERTIFI	CATE
This is	s to certify that :	CATE
	•	from the above plot by adopting the
		gulation of export of fresh grapes to the
	ropean Union through control of pest	
		e farm/plot, which is intended to be
	ported by (name of the farm	, <u> </u>
_	• •	nents as per Annexure – 3, Annexure-4
	d Annexure – $6(C)$ as well as the toker	<u>-</u>
	at, as on date, APEDA recognition of t	· -
		•
Date	: Signat	ure :
Place	: Name	of authorized:
		entative of
	Nomin	ated Laboratory
	Officia	l address :

# List of Pesticides to be Analysed

Value in mg/kg

				value ir	n mg/kg
S.No.	Chemicals	EU	UK	Netherlands	Codex
A) Org	anochlorine				
1.	Aldrin(expressed as dieldrin)	0.01	0.01	0.01	
2.	Chlordane (cis & trans)	0.01	0.01	0.01	
3.	Chlorthalonil	1.00	1.00	1.00	0.50
4.	DDT (all isomers)	0.05	0.05	0.05	
5.	Dicofol	2.00	2.00	2.00	5.00
6.	Dichlofluanid	10.00	15.00	10.00	15.00
7.	Dieldrin (See Aldrin)				
8.	Endosulphan (All isomers)	0.50	0.50	0.50	
9.	Endrin	0.01	0.01	0.01	
10.	HCH (alpha & beta)	0.01	0.01	0.01**	
11.	Heptachlor	0.01	0.01	0.01	
12.	Lindane	0.01	0.01	0.01	0.50
B) Org	anophosphorus				
13.	Acephate	0.02	0.02	0.02	
14.	Methamidophos	0.01	0.01	0.01	
15.	Azinphos methyl	1.00	2.00	1.00	
16.	Chlorfenvinphos	0.05	0.05	0.05	
17.	Chlorpyriphos	0.50	0.50	0.50	1.00
18.	Chlorpyriphos-methyl	0.20	0.20	0.20	0.20
19.	Diazinon	0.02	0.02	0.02	
20.	Dichlorvos	0.10	0.10	0.10	
21.	Dimethoate (Including Omethoate)	0.02	0.02	0.02	1.00
22.	Ethion	0.50	0.50	0.50	
23.	Etrimphos	#	#	0.05	
24.	Fenchlorphos	0.01	0.01	0.01	
25.	Fenitrothion	0.50	0.50	0.50	0.50
26.	Fosetyl- Al	#	#	0.20	
27.	Iprobenphos	#	#	#	
28.	Malathion	0.50	0.50	0.50	8.00
29.	Mevinphos	0.10	0.10	0.10	0.50
30.	Monocrotophos	#	#	0.05	

S.No.	Chemicals	EU	UK	Netherlands	Codex
31.	Omethoate (refer to Dimethoate)				
32.	Oxydematon-methyl	0.02	0.02	0.02	
33.	Profenophos	0.05	0.05	0.05	
34.	4-bromo-2-chlorophenol	0.01	0.01	0.01	
35.	Parathion-methyl	0.02	0.02	0.02	
36.	Parathion ethyl	0.05	0.05	0.05	
37.	Phosalone	1.00	1.00	1.00	
38.	Phosphamidon	0.15	#	0.20	
39.	Quinalphos	0.05	0.05	0.05	
40.	Triazophos	0.02	0.02	0.02	
41.	Triadimefon	2.00	2.00	2.00	0.50
C) Syn	thetic Pyrethroids				
42.	Cyfluthrin	0.30	0.30	0.30	
43.	Cypermethrin	0.50	0.50	0.50	
44.	Deltamethrin	0.10	0.10	0.10	0.05
45.	Fenvalerate & Esfenvalerate (sum of RR & SS isomers)	0.10	0.10	0.10	
46.	Fenvalerate & Esfenvalerate (sum of RS & SR isomers)	0.02	0.02	0.02	
47.	Lambda-cyhalothrin	0.20	0.20	0.20	
48.	Permethrin	0.05	0.05	0.05	2.00
D) Tria	azines				
49.	Atrazine	0.10	0.10	0.10	
E) Acy	lamino acid fungicides		1	1	1
50.	Benalaxyl	0.20	0.20	0.20	0.20
51.	Metalaxyl	2.00	2.00	2.00	1.00
	<u>bamates</u>		T		<u> </u>
52.	Carbaryl	3.00	5.00	3.00	5.00
53.	Carbofuran	0.10	0.10	0.10	
54.	Methomyl	0.05	0.05	0.05	5.00
55.	Carbosulfan	0.05	0.05	0.05	
56.	Thiodicarb (See methomyl)				
G) Pyr	<u>imidines</u>				
57.	Fenarimol	0.30	0.30	0.30	0.30
H) Cor	nazoles	· · · · · · · · · · · · · · · · · · ·			- <u>-</u>
58.	Bitertanol	0.05	0.05	0.05	

S.No.	Chemicals	EU	UK	Netherlands	Codex
59.	Hexaconazole	0.10	0.10	0.10	0.10
60.	Myclobutanil	1.00	1.00	1.00	1.00
61.	Penconazole	0.20	0.20	0.20	0.20
62.	Propiconazole	0.50	0.50	0.50	0.50
I) Imid	azoles		I.	1	
63.	Imazalil	0.02	0.02	0.02	
J) Dica	<u>irboximides</u>	_	·		
64.	Captafol	0.02	0.02	0.02	
65.	Captan	3.00	3.00	3.00	
66.	Iprodione	10.00	10.00	10.00	10.00
K) Ben	zimidazole		T	1	
67.	Carbendazim (Including Benomyl, Thiophenate- methyl)	2.00	2.00	2.00	10.00
L) Dith	<u>iiocarbamates</u>	_	·		
68.	Ethylene thio urea	#	#	0.02	
69.	Carbon di sulfide (Mancozeb, Maneb, Propineb and Ziram collectively estimated as CS <sub>2</sub> )	2.00	2.00	2.00	5.00
M) Nic	otinoids		_		
70.	Clothianidin	#	#	#	
71.	Imidacloprid	#	#	1.00	
72.	Thiamethoxam	#	#	0.05	
N) Din	itrophenol	_	·		
73.	Dinocap	#	#	0.05	
	hatic Nitrogen fungicides		T	1	
74.	Cymoxanil	#	0.10	0.05	
•	pholine		Τ	<del></del>	
75.	Dimethomorph	#	#	0.05	
Q) Nat	ural Product Derivative			T	
76.	Emamectin Benzoate	#	#	#	
77.	Spinosad (Sum of Spinosad A+B)	#	0.50	#	
R) Sub	stituted Thiourea				
78.	Difenthiuron	#	#	#	
P) Oth		1			
79.	Fipronil	#	#	0.01	

- \*\* In Netherlands, α HCH & β HCH has separate MRL of 0.01 mg/kg.
- # No MRL exists (watch for amendments)

All analytical values above LOQ to be reported only at two decimal points.

# MRL Update:

- 1. UK MRLs update available 1st June, 2005
- 2. Netherlands MRLs update available 20th April, 2005
- 3. EU MRLs update available November, 2004

### CERTIFICATE OF RESIDUE ANALYSIS

(TO BE ISSUED BY THE NOMINATED LABORATORY)

### FIRST SAMPLE/RE-SAMPLE (see para 6.13)

- 2) Name and address of the exporter
- 3) Farm/Plot Registration No.
- 4) Location of the farm/plot
- 5) Area of the farm/plot(s) covered by this report
- Total likely production of the farm/plot(s) [in Kg.] 6) covered by this report [calculated on the basis of Annexure-3 (for area purposes) and Annexure-6(C)]
- Name of crop and variety 7)
- 8) Sample details

- (a) Place and date of sample drawn
- (b) Quantity of sample
- (c) Packing
- (d) Sample code No.
- 9) Name of the representative of Nominated Laboratory who has drawn the sample
- Date of drawl of sample 10)
- Date of receipt of sample in laboratory 11)
- 12) Date of completion of analysis
- 13) Packhouse Registration Number & its validity (if applicable)

S.	Names of			Method of	MRI	s (mg/	kg)
No	the		Determination	analysis	EU	UK	NL
	pesticides	(mg/kg)	(LOD) (mg/kg)				
1.	2.	3.	4.	5.	6.	7.	8.

### **CERTIFICATE**

- 1) This is to certify that the sample was drawn by our authorized representative from farm having Registration No. \_\_\_\_\_ and has been analysed by us. The sample was tested for the residue of the pesticides mentioned above and the residue content in the sample is as given in Column 3 of the table given above.
- 2) The Apeda recognition of this laboratory is valid as on date.

Result: 1. Sample conforms/fails (strike out whichever is not applicable).

2. Sample conforms to MRL requirements of EU/UK/Netherlands.

Date: Signature of authorized signatory of Place Nominated Laboratory alongwith seal

### **Endorsement by PSC issuing Authority**

2 MTs, out of MTs q	issued for:  uantity and the balance left is MTs.  uantity and the balance left is MTs.  uantity and the balance left is MTs.
Date:	Signature of Authorised Signatory of PSC issuing Authority along with seal

# Annexure-13

### WEEKLY STATEMENT OF SAMPLES TESTED BY NOMINATED LABORATORIES

(TO BE SUBMITTED BY NOMINATED LABORATORIES TO NRL AND APEDA)

Date : Period of testing :

Product	Name & address of the exporter	Date of sampling	Farm/Plot Registration Number	Batch No. of the samples	Dates of commencement and completion of testing	Results (conformed or not conformed) as per requirements	Method of testing	Remarks, in case of non-conformance, with findings
1.	2.	3.	4.	5.	6.	7.	8.	9.
Grapes								
*Soil								
*Water								

* ′	<b>Testing</b>	to 1	be	done	from	areas	identi	ified	by	the	<b>NRL</b>	
-----	----------------	------	----	------	------	-------	--------	-------	----	-----	------------	--

Place:	Signature
	Name of autho

Name of authorized signatory

Name of Laboratory

### Annexure - 14

No. Q.11013/4/F&V/03-Q.1

Government of India
Ministry of Agriculture
Department of Agriculture & Cooperation
Directorate of Marketing & Inspection
Head Office, NH.IV, Faridabad - 121001
Phone: 0129-2415736, E-mail: dmiqc@hub.nic.in

Dated: 07.10.04

#### OFFICE MEMORANDUM

Subject: Export of Fruits & Vegetables – Instructions for grant of C.A. and certification of fruits & Vegetables under Agmark for exports

Instructions for grant of C.A. and certification of Fruits & Vegetables under Agmark for exports were sent vide Office Memorandum of even No. dated 24.04.03. APEDA had requested to simplify the procedure for grant of C.A. and issue of Certificate of Agmark Grading. Accordingly, simplification of procedure was discussed with APEDA. Procedure for grant for C.A. and issue of Certificate of Agmark Grading has been simplified. Certain exemptions have also been given for APEDA approved pack houses.

Revised Instructions for grant of C.A. and certification of Fruits and Vegetables under Agmark for exports have been framed and are enclosed herewith for implementation. Any comments/suggestions may be forwarded to the Head Office with justification.

Sd/(Dr. S.C. Khurana)
Asstt. Agricultural Marketing Adviser
For Agricultural Marketing Adviser
To the Govt. of India

Encl: as above

To,

All Sub Offices/Regional Offices of DMI.

# INSTRUCTIONS FOR GRANT OF C.A. AND CERTIFICATION OF FRUITS AND VEGETABLES UNDER AGMARK FOR EXPORTS

Persons desirous of obtaining Agmark Certification on fruits and vegetables under Agmark should have valid Certificate of Authorization (C.A.) for grading of fruits and vegetables. Provisions contained in Fruits and Vegetables Grading and Marking Rules, 2003 shall be applicable.

### I. Procedure for grant of C.A.

- (1) Persons desirous of obtaining C.A. for grading fruits and vegetables under Agmark for exports shall apply to the concerned office of Directorate of Marketing & Inspection (DMI) in the prescribed **Proforma I**.
- (2) Necessary documents as prescribed in Annexure `A' shall be enclosed with the application.
- (3) Demand draft for Rs. 1000/- as C.A. processing fee shall be enclosed with the application.
- (4) Applicant for grant of C.A. can have his own premises (owned by him or rented). He can also use common facilities of APMC pack houses, Private/Coop pack houses etc. Minimum requirements in the premises are given in Annexure `B'. Details of such arrangements shall be given with the application. Details of such arrangements may not be given by APEDA approved pack houses.
- (5) Concerned office of the DMI will process the documents, inspect the proposed premises and grant C.A. within ten days of the receipt of complete documents. Inspection of the premises is not required in case of APEDA approved pack houses. In such cases, CA shall be issued within three days of the receipt of the complete documents.
- (6) Grade designation mark (Agmark insignia) shall be securely affixed to or printed on each container. Since each and every container is accounted for in exports, it is not necessary to have running replica serial No. on each container. It is also not necessary that Agmark insignia shall be printed in printing presses permitted by the Directorate. However, authorised packer shall inform the name and address of the printing press from whom he is getting the containers bearing Agmark replica printed.

- II. Procedure for obtaining Certificate of Agmark Grading (CAG) for export.
- (1) C.A. holder shall apply giving details of the consignment to the concerned office of DMI for grant of CAG for lot of fresh fruits and vegetables in the prescribed proforma (Annexure C-I).
- (2) Following documents shall be enclosed with the application.
  - (a) Self attested copy of commercial invoice.
  - (b) Self attested copy of residue analysis report of pesticides from APEDA/DMI approved laboratory.
  - (c) Declaration by the exporter in prescribed proforma in Annexure C-II.
- (3) Demand draft for grading charges @ 0.2% of FOB value, subject to a minimum of Rs. 200/- per consignment shall be deposited.
- (4) He will offer the lot for inspection at the approved premises. The consignment shall be offered packed in appropriate packing boxes.
- (5) Exporters (CA holder) can offer the lots for inspection and grading at the Airport/Seaport. The size of such lots shall not be more than 5MT net weight.
- (6) Inspecting officer shall draw sample as per the sampling plan (Annexure D). Inspecting officer will sign on the containers selected for sampling.
- (7) He will grade the sample according to prescribed standards and assign appropriate grade.
- (8) CAG will be issued in the prescribed proforma. Only those officers whose signatures have been sent to customs authorities shall inspect the consignment and issue CAG. Inspecting officer shall put his rubber stamp below his signatures.
- (9) Item 14 of each CAG requires Certificate No. The procedure for giving the Certificate Nos. shall be as follows:

First two alphabets shall be office code. Next two alphabets shall be the inspecting officer code. Next shall be year code and then running Serial No. e.g. CAG issued by Mr. V.K. VERMA of Mumbai Office during the year 2003 shall have the Certificate No. MU/VV/03/O1 and so on.

# Office Codes

Ahmedabad	- AH	Delhi	- DE
Bangalore	- BA	Kanpur	- KA
Chennai	- CH	Lucknow	- LU
Hyderabad	- HY	Amritsar	- AM
Kochi	- KO	Kolkata	- KK
Mumbai	- MU		

(10) First and second copy of the CAG shall be given to C.A. holder. First shall go with consignment documents and C.A. holder can retain the second. Third will be the office copy.

	Name of Commodity) for Export Grading
To, The Dy. Agri. Marketing Ad Asstt. Agri. Marketing Ad Senior Marketing Officer Directorate of Marketing (nam	viser/ & Inspection
Sir/Madam,	
commodity] with a grade designate under the provisions of Act 1937, hereby, request for grading & I/We have carefully gond 1937, the General Grading & Grading & Marking Rules and Marketing Adviser to the Gove this regard for grading & matabide by them.	of M/s
	Yours faithfully,
Place: Date:	(Signature of the applicant) Designation: for M/s
ACKNOWLE	DGEMENT SLIP
Received the application dated the enclosures and D.D. No for grant of Certificate of under Agmark for	of M/s alongwith dated for Rs Authorisation for Grading & Marking of export grading.

(Office Seal with Signature)

# PARTICULARS TO BE FURNISHED WITH THE APPLICATION FOR CERTIFICATE OF AUTHORISATION

- 1. Name and full postal address of the party.
- 2. Name(s) of the commodity proposed to be graded.
- 3. Status of the firm, i.e., Proprietary/Partnership/Pvt. Ltd./Public Ltd./Regd. Society/Public Undertaking etc. (copy of the relevant document be enclosed).
- 4. Period for which the applicant has been in the business.
- 5. Name(s) and address of two representatives of the firm who will attend the grading work and correspond in the matter (specimen signatures to be furnished separately).
- 6. \*(a) RBI Code No., if any
  - \*(b) Import Export Code No. (issued by DGFT)
  - (c) Membership of the Commodity Boards (APEDA, etc.), if any
- 7. ST/CST No., if allotted.
- 8. Full address of the premises where grading and marking will be carried out.
- 9. Status of the said premises owner/lessee (strike out whichever is not applicable).
- \*10. Details of the machinery/packing machines/cold storage etc. available in the plant/premises with their capacity.

Name of the Machinery Nos. Capacity

11.	Any other information relevant to
	grading of the commodity.

12. Trade name, if any.

(Signature of the applicant/ authorized person) Designation for M/s

Place:

<sup>\*</sup> Not required in case of APEDA recognized pack houses.

# LIST OF THE DOCUMENTS TO BE FRUNISHED ALONG WITH THE APPLICATION FOR GRANT OF C.A. FOR EXPORT GRADING

- 1. Application for grant of CA in the prescribed Proforma-I.
- 2. Signatures of authorized persons of the firm on the letter pad.
- \*3.Copy of the proprietorship declaration/partnership deed/memorandum and articles of association/bye-laws of society etc.
- \*4. Blue print or neatly drawn sketch of the premises showing all dimensions duly singed by the authorized person of the firm.
- 5. Medical fitness certificates issued by the Registered Medical Practitioner certifying that the workers engaged in the handling of the product in various operations, are free from any communicable and contagious diseases.
- \*6. Copy of import export code No. issued by DGFT.
- 7. Copy of APEDA registration, if registered.
- Note: (i) Photocopies of all documents should be signed and stamped by authorized person of the firm.
  - (ii) Three sets of the documents are to be submitted to the concerned office of the Directorate.

<sup>\*</sup>Not applicable in case of APEDA recognized pack houses.

# MINIMUM REQUIREMENTS IN THE PREMISES FOR GRADING OF FRUITS & VEGETABLES

- 1. Premises should be clean and in hygienic condition.
- 2. Surroundings of the premises should be clean.
- 3. It should not be situated near tanneries, chemical plants, fertilizer plants etc.
- 4. Walls of the premises should be properly plastered and free from crevices, holes, dampness etc. Thatched roof is not advisable.
- 5. Premises should be pest, insect and rodent proof.
- 6. Premises should be free from cobwebs and spiders.
- 7. Premises should have proper drainage system.
- 8. Premises should have arrangements for disposal of rejected, rotten, waste of horticulture produce.

To, The Asstt./Dy. Agr	icultural Marketing Ad	dviser,	
Subject : Request for gran	nt of Certificate of Agn		
Sir,			
I/We intend to exp commodity) toare as follows :	oort (destination	). Details of the co	name of the onsignment
Commodity No. of		Total Qty. FC (in MTs) (i	
The above mention	ed consignment may	be inspected at	
(a) our approved pre		-	
OR (b) airport/seaport a	t 		
and declaration	cial invoice, residue a in Annexure 'C-II' towards grading ch	are enclosed.	D.D. for
It is requested that	the CAG may be issu	ed.	
_		Your	rs faithfully,
Dated :		( for	) M/s.

# **DECLARATION**

(to be given by the exporter on their letter-head)

(1) I,	of M/s	
have/operate from the pack houseddress:	se which is located	at the following
(2) The pack house is register Recognition No dated		with APEDA vide
(3) We wish to exportdetails are as follows :	(name of the co	ommodity), whose
Commodity No. of Boxes	Qty. (in each box)	Total Qty. (in MTs)
(4) The analysis report bearing laboratory M/s (name of the commodity) referred to	pertains to	
(5) I, propose to effect export o commodity) referred to above to these have been processed and packnown referred to in item (1) above.		(destination) and
(6) I, further certify that the commodity) referred to above are boxes/cartons and that the laboration (name of the cresidues exceeding the MRLs with residues.	contained inatory analysis report	number of testablishes that
Place : Date :	(Signature of the Authorized per Designation for M/s	the applicant/ erson)

# **SAMPLING PLAN**

No. of Containers in the lot	Minimum No. of containers to be sampled.
Up to 50	2
51 to 100	3
101 to 200	6
201 to 500	12
501 to 1000	25
1001 and above	2.5%

# CHEMICALS, APPARATUS ETC. REQUIRED FOR EVALUATING TOTAL SOLUBLE SOLIDS AND SUGAR/ACID RATIO IN GRAPES

1. To obtain juice from grapes	(i) Muslin cloth. (ii) Convenient receptacle (iii) Suitable juice press.
2. Determination of the Total Soluble Solids	(i) A calibrated refractometer  or  A Brix hydrometer of suitable range, calibrated in tenths of a percentage and standardized at 20° C.  (ii) Thermometer of 0° to 50 °C.
3. Determination of acid content	(i) 20 ml pipette
	(ii) 50 ml burette
	(iii) 250 ml conical flask
	(iv) 250 ml beaker
	(v) Suitable bottles with labels to store sodium hydroxide, sulphuric acid, phenolphthalein, sodium carbonate, distilled water, etc.
	(vi) Sodium hydroxide, A.R. (250 gms) for making 0.1333 N solution.
	(vii) Sulfuric acid - sp. gr. 1.84 - A.R. 98% pure (500 ml) for making 0.1333 N solution.
	(viii) Phenolphthalein in ethyl alcohol, 0.4% (minimum size pack).
	(ix) Sodium carbonate 0.1 N (1 litre standard solution).
	(x) Distilled water,

# LIST OF AGMARK OFFICIALS FOR ISSUE OF THE CERTIFICATE OF AGMARK GRADING

#### **MAHARASHTRA**

1. MUMBAI: Dr. S. S. P. Rao,

Dy. A.M.A.

Directorate of Marketing & Inspection, New CGO, Building IIIrd Floor, New Marine Lines

Mumbai- 400020.

Telephone No. - 22036801(Direct), 22032699

Fax No. - 22091103

E-mail - dmiwrmbi@bom.nic.in - agmarknet@bom.nic.in

2. NASIK: Shri V. M. Hadoo,

Marketing Officer

Directorate of Marketing & Inspection, New Kamal Niwas, Behind Hotel Vasco Tourist

Nasik Road - 422101

Telephone No. - 2465437 Fax No. - No fax

E-mail - dmimh@hub.nic.in

3. <u>SANGLI</u>: Dr. R. R. Saini,

Marketing Officer

Directorate of Marketing & Inspection, APMC Seva Grah

Market Yard,

Sangli

Telephone No. - 2670629 Fax No. - No fax

E-mail - dmimh04@hub.nic.in

4. PUNE : Smt. Surinder Kaur,

Marketing Officer

Directorate of Marketing & Inspection, Graders Training Centre, Beej Bhavan, MarketYard,

Pune-411007.

Telephone No. - 24268598 Fax No. - No fax

E-mail - dmimh07@hub.nic.in

### **ANDHRA PRADESH**

1. <u>HYDERABAD</u>: Shri E. Mohan Naidu,

Asstt. AMA

Directorate of Marketing & Inspection, Kendriya Sadan Block-1, Sultan Bazar,

Hyderabad

Telephone No. - 040- 24657446 Fax No. - 040-24731636 E-mail: - dmihyd@ap.nic.in

### **KARNATAKA**

1. <u>BANGALORE</u>: Dr.(Mrs) Sajni Kumar,

Asstt. AMA

Directorate of Marketing & Inspection, APMC Market yard MG Complex, Yashwant Pur,

Bangalore-560022

Telephone No. - 080-23472924 Fax No. - 080-23473004 E-mail - bngdmi@kar.nic.in

# SPECIMEN FORMAT OF DECLARATION

(TO BE GIVEN BY THE EXPORTER ON THEIR LETTER HEAD TO THE PSC ISSUING AUTHORITY)

1)	I,, resident of,
,	have/operate from packhouse having APEDA Packhouse Recognition No dated valid up to and which is located at the following address :
2)	I/We, hereby, certify that MTs of grapes have been procured for export from farm(s)/plot(s) bearing farm/plot registration numbers as given below after drawl of samples as per the procedure prescribed in Annexure-9 of the "Regulation of Export of Fresh Grapes to the European Union through Control of Pesticide Residues" issued by Apeda.
	a) b) c) etc.
3)	The laboratory analysis reports bearing No dated pertains to the grape quantities referred to in para (2) above.
1)	I/We propose to effect export of the grapes referred to above to (destination) and these have been processed and packed under my supervision in the packhouse referred to in para (1) above.
5)	I/We certify that the grapes referred to above are contained in number of boxes/cartons and that the lab. analysis report establishes that the grapes do not contain pesticide residues exceeding the MRLs with respect to the destination, referred to in para (4) above, stated in Annexure -11 of the "Regulation of Export of Fresh Grapes to the European Union through Control of Pesticide Residues".
5)	I/We certify that I/we have verified the registration records (as given in the format of Annexure – 3) as well as Annexure – 6(C) of the plot(s) from where grapes have been harvested for this consignment and that the plot(s) fulfil(s) the procedure laid down in the "Regulation of Export of Fresh Grapes to the European Union through Control of Pesticide Residues".

- 7) I/We certify that the consignment covered by this declaration does not contain grapes from unregistered farms/plot(s) or from farms/plot(s) that have not cleared the residue tests prescribed by the procedure contained in the "Regulation of Export of Fresh Grapes to the European Union through Control of Pesticide Residues".
- 8) I/We certify that, as on this date, the NRL has not issued any Internal Alert Information in respect of the samples drawn by them from the pack house (referred to in para 1 above) and from the farms/plot(s) (referred to in para 2 above).

### OR

	Registration No vide	RL had issued an alert for Farm/Plode Internal Alert Information Noe has been revoked vide their Notification ampling.				
	(strike out which	ever is not applicable)				
9)	I/We certify that the above correct.	information/declaration is true and				
	Date : Place:	Signature of Authorized Signatory of Exporter/Farmer				
		Name and address				

# Annexure-16

### WEEKLY REPORT BY PHYTO-SANITARY CERTIFICATE ISSUING AUTHORITY

(TO BE SUBMITTED TO THE STATE DEPARTMENT OF HORTICULTURE/AGRICULTURE)

S1. No.	Name of farmer/ exporter	Farm/ plot Registr ation No.	Location of farm	Crop variety	Quantity produced in the farm (in Kg.)	Pesticide s sprayed	Name & address of sample drawing laboratory	Residue analysis report No. & date	Packhouse Registration Number and its validity	PSC No. & date correspo nding to residue analysis report	Reason, in case PSC is denied
1.	2.	3.	4.	5.	6.	7.	8.	9.	10.	11.	12.

Date :	Signature of the PSC issuing official:
Place:	Name and address :

# List of PSC issuing authorities authorized to issue PSC for Export of Table Grapes to the European Union

(Extract from Notification No. 8-97/91-PPI Dated 26-11-1993 of the Department of Agriculture & Cooperation Govt. of India)

### **Andhra Pradesh**

S.No.	District	Authority & Office Address	Code No.	Phone, Fax & E-mail
1.	Hyderabad	Officer-in-charge, National	`C'(NBPGR) 4(2)	P: 040-24014072
		Bureau of Plant Genetic		F: 040-24015478
		Resources, Regional Station,		nbpgrhyd@ap.nic.in
		Rajendra Nagar,		
		Hyderabad - 500 030.		
2.	Hyderabad	Director,	`S'(A)1	P: 040-24558069
		SAMETI (State Agriculture		F: 040-24558072
		Management and Extension		
		Training Institute),		
		Old Malakpet,		
		Hyderabad - 500 036.		
3.	Hyderabad	Assistant Director of	`S'(AP) 2	P: 040-24558069
		Agriculture (Ent),		F: 040-24558072
		SAMETI (State Agriculture		
		Management and Extension		
		Training Institute),		
		Old Malakpet,		
		Hyderabad – 500036.		D 040 00004004
4.	Hyderabad	Joint Director of Horticulture/	`S' (AP) 3	P: 040-23234091
		Dy. Director of Horticulture		F: 040-23240181
		(Fruits), O/o Commissioner of		dirhort@yahoo.com
		Horticulture, Public Gardens,		
5.	TT111	Nampally, Hyderabad – 500004.	`C! (AD) 4	D 040 02024001
5.	Hyderabad	Asst. Director of Horticulture	`S' (AP) 4	P: 040-23234091 F: 040-23240181
		(Vegetables), O/o Commissioner of		- ,
		Horticulture,		dirhort@yahoo.com
		Public Gardens, Nampally,		
		Hyderabad – 500 004.		
6.	Hyderabad	Deputy Director (PP),	`PPQS'(1)19	P: 040-24015328
0.	iiyuciabau	NPPTI.	11 60 (1)19	27760956
		Plant Quarantine Station,		F: 040-24015346
		Air Cargo Complex, Begumpet,		nppti@hub.nic.in
		Hyderabad.		прримнавине.ш
	l	Tiyuctabau.		

# Karnataka

S.No.	District	Authority & Office Address	Code No.	Phone, Fax & E-mail
1.	Bangalore	,	`C'(PPQS)1 (18)	P/F: 080-28455084
		Plant Protection Officer,		
		Central Institute for		
		Integrated Pest Management,		
		Jaivik Bhawan,		
		Kannamangala Post,		
		Bangalore – 560066		
2.	Bangalore	Deputy Director of	`S'(KAR)2	P: 080-22215093, 22215096
		Agriculture (Plant Pathology)		22210094 Ext - 142
		Commissionerate of		F: 080-22212688
		Agriculture, Seshadri Road,		agripfs@kar.nic.in
		Bangalore – 560001		
3.	Bangalore	Directorate of Horticulture,	`S'(KAR)3	P: 080-26571925
		Government of Karnataka,		F: 080-26570933
		Lalbagh, Bangalore – 560004		horticulturedirector@vsnl.net
				_

# Maharashtra

Sr. No.	District	Authority & Office Address	Code No.	Phone & Fax No
1.	Pune	Deputy Director of Agriculture, Commissionerate of Agriculture Krushi Bhavan, Shivajinagar, Pune-411005		P: 9520-25534349 F: 9520-25538337 agribiz@agricom.mah.nic.in
2.	Pune	Agriculture Officer , Commissionerate of Agriculture Krushi Bhavan, Shivajinagar, Pune-411005	'S' (MAH) 1	P: 9520-25534349 F: 9520-25538337 agribiz@agricom.mah.nic.in
3.	Nasik	Deputy Director of Agriculture, Office of the District Superintending Agriculture Officer, Behind old Civil Hospital, Shalimar, M.G. Road, Nasik-422001	'S' (MAH) 6	P: 95253-2502135 F: 95253-2595136 distup_nsk@sancharnet.in
4.	Nasik	Agriculture Officer, Office of the District Superintending Agriculture Officer, Behind old Civil Hospital, Shalimar, M.G. Road, Nasik-422001	'S' (MAH)2	P: 95253-2502135 F: 95253-2595136 distup_nsk@sancharnet.in

5.	Solapur	Deputy Director of Agriculture, Office of the District Superintending Agriculture Officer, Central Administrative Building, Near Rangbhavan, Solapur-413001	'S' (MAH) 7	P: 95217-2726013 F: 95217-2626845 spr_dagrisol@sancharnet.in
6.	Solapur	Agriculture Officer, Office of the District Superintending Agriculture Officer, Central Administrative Building, Near Rangbhavan, Solapur-413001	'S' (MAH)3	P: 95217-2726013 F: 95217-2626845 spr_dagrisol@sancharnet.in
7.	Sangli	Deputy Director of Agriculture, Office of the District Superintending Agriculture Officer, Taluka Seed Farm, Kupwad Sangli Miraj Road, Vishrambaug, Sangli – 416416	`S'(MAH)8	P: 95233-2305412 F: 95233-2325787 san_sonavane@sancharnet.in
8.	Sangli	Agriculture Officer, Office of the District superintending Agriculture Officer, Taluka Seed Farm, Kupwad Sangli-Miraj Road, Vishrambaug, Sangli – 416416		P: 95233-2305412 F: 95233-2325787 san_sonavane@sancharnet.in

### Annexure-18

### FORTNIGHTLY CONSOLIDATED STATEMENT OF TEST REPORTS

(TO BE SUBMITTED BY NATIONAL REFERRAL LABORATORY TO RESPECTIVE STATE GOVERNMENTS AND APEDA)

# **Produce: Fresh Grapes**

1) Report period :
2) District and State :
3) Taluka/Mandal :
4) Block/Village :
5) Sampling method :
6) Batch Numbers of samples tested :

S1. No	Name of pesticides	Residue levels found	MRLs (mg/kg)	Method of testing	Compliances	Non- compliances	Remarks, if any
		(mg/kg)		_			
1.	2.	3.	4.	5.	6.	7.	8.

Place:	Signature of the Co-ordinator/
Date:	Authorised Signatory of NRL

### INTERNAL ALERT INFORMATION

(TO BE ISSUED BY NATIONAL REFERRAL LABORATORY) Phone: 020-6914245; Fax: 020-6914246; E-mail: nrcgrape@mah.nic.in

Aler	Information No	Original
Sub:	Detection of pesticides beyond MRLs Page: 1	No ofPages
1. 2. 3. 4. 5.	Name of the commodity and variety : Farm/Plot Registration No. : Code Number of the produce, if any : Date of harvest : Date of sampling : Place of sampling :	n/Plot
7. 8.		to
9.	Recommendations by National Referral Laboratory	7
Date Place	: Signature of the : Authorized Signature along with seal	
Copie	s to:	

- 1. Concerned Agriculture/Horticulture Officer
- 2. State Governments
- 3. All PSC issuing authorities
- 4. APEDA, New Delhi
- 5. All nominated laboratories
- 6. Growers' Federation
- 7. Farmers' Association
- 8. Exporters' Association

#### **EXTRACT FROM APEDA ACT**

REGISTERED No. D-(D)-72

### The Gazette of India

EXTRAORDINARY
PART II – Section 1
MINISTRY OF LAW AND JUSTICE
(Legislative Department)
New Delhi, the 9th January, 1986/Pausa 19, 1907 (Saka)

The following Act of Parliament received the assent of the President on the 8th January, 1986, and is hereby published for general information:

THE AGRICULTURAL AND PROCESSED FOOD PRODUCTS EXPORT DEVELOPMENT AUTHORITY ACT, 1985

No. 2 of 1986

[8th January, 1986]

An Act to provide for the establishment of an Authority for the development and promotion of exports of certain agriculture and processed food products and for matters connected therewith.

#### CHAPTER - V

### Power to prohibit or control imports and exports of Scheduled products

### CONTROL BY THE CENTRAL GOVERNMENT

- 19 (1) The Central Government may, by order published in the Official Gazette, make provision for prohibiting, restricting or otherwise controlling the import or export of the Scheduled products, either generally or in specified classes of cases.
- (2) All Scheduled products to which any order under sub-section (1) applies, shall be deemed to be goods of which the export has been prohibited under section 11 of the Customs Act, 1962, and all the provisions of that Act shall have effect accordingly.
- (3) If any person contravenes any order made under sub-section (1), he shall, without prejudice to any confiscation or penalty to which he may be liable under the provisions of the Customs Act, 1962, as applied by sub-section (2), be punishable with imprisonment for a term which may extend to one year, or with fine, or with both.

\* \* \* \* \* \* \*